# Internet Safety

#### Click Clever. Click Safe.

Internet safety guidelines for children to follow and learn during Remote Learning at CSPS.



## The internet is amazing when used safely and correctly.



Here are some simple rules that will help you make sure it stays amazing so that it plays a healthy part of your life.

#### **Remote Learning**

At CSPS we use Seesaw for our remote learning. Teachers post work and activities for you to do. Seesaw has filters requiring teachers to approve posts before they can be viewed by parents or students. If you notice another student post something silly or rude make sure to tell and adult or your teacher straight away.



#### **Remote Learning**

While doing remote learning some activities may require you to use the Google platform and use the internet for research, games or activities. While teachers can control content on Seesaw, we can not do the same with other areas of the internet. This is why it is some important for all families to know about the importance of Internet Safety.

#### **Remote Learning**

Home computers or computers borrowed from school should always have an Internet Safe Search Filter installed. Computers even from the school need to be checked to ensure this filter is on. Parents may even use a program like Qustodio to keep you safe while you use the internet. The school website has more information about how to Install Safe Search

Internet filter.



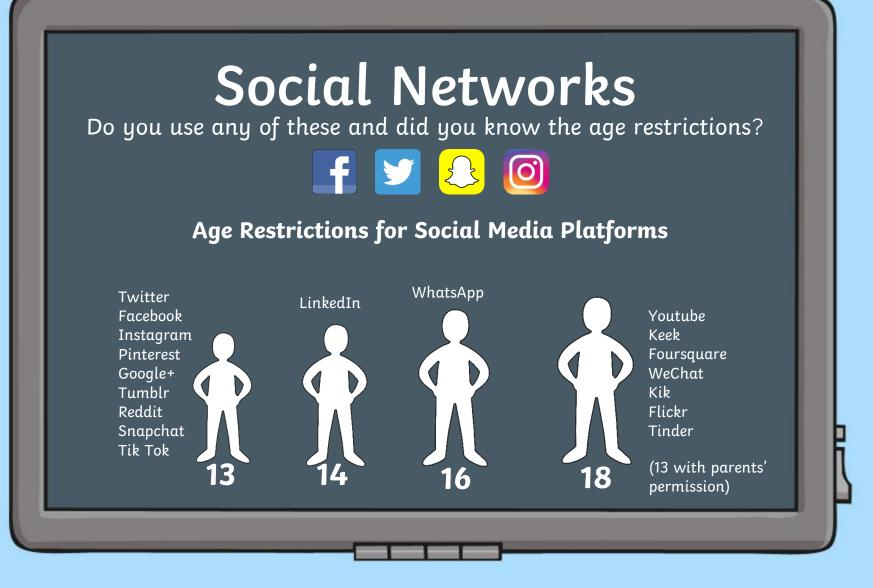
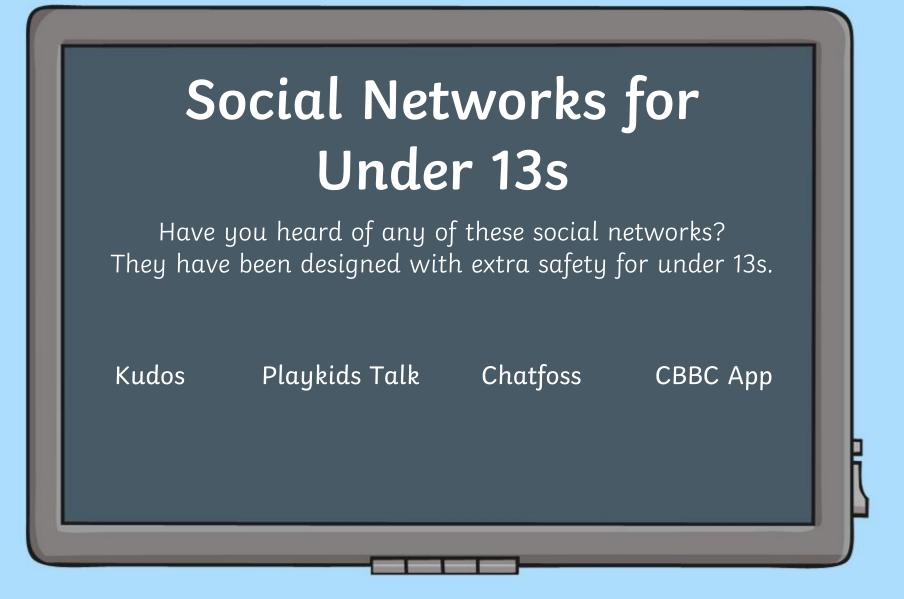


Photo courtesy of (Jon@th@nC@flickr.com and forche.6@flickr.com) - granted under creative commons licence - attribution





### Zip It

You should never speak to strangers online! Really think twice about everything that you say in posts anywhere on the internet. Don't give away your real name, address or even which school you go to or which clubs you are in.

Back to Click Clever Click Safe

#### Block It

- If something looks odd, it probably is and you should tell an adult!
- Block and delete emails from anyone you don't know.
- Do not open any attachments from people you don't know as it could be a nasty virus!
- If anyone sends you a nasty email or message, don't get into a discussion, just block them and then tell an adult.
- This applies to all devices that use the Internet, e.g. Games consoles (Xbox or PlayStation) and tablets (iPad).

Back to Click Clever Click Safe



### Flag It


Flag up anything that is not right.

This means tell someone you trust – they might be able to help get something done about it.

These things might include:

- Cyberbullying
- Someone asking to meet you in real life
- Anything that upsets or worries you
- Anything you think might be illegal

Back to Click Clever Click Safe



#### Cyber Bullying

Cyberbullying is no different to bullying in real life. You don't need to put up with it!

- If someone says something that upsets you, tell someone you trust about it, such as a teacher or parent and block the bully.
- Remember that typing something nasty in a message to someone is just as upsetting as saying it to their face. Think before you send!
- Keep evidence to show your trusted adult. You might even need to do a screenshot.

